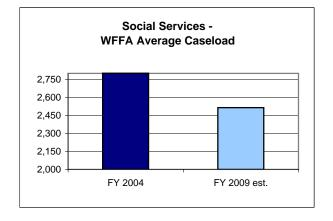
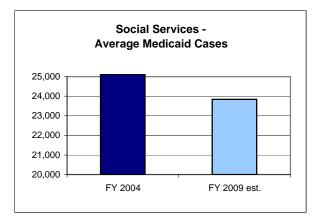


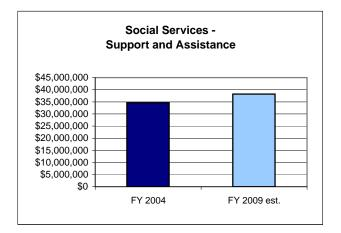
OPERATING POLICIES AND GOALS:

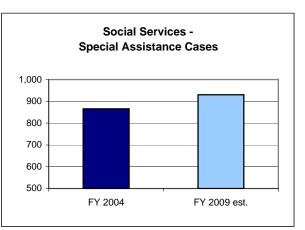
Create a community that is safe/healthy. This will be accomplished by:

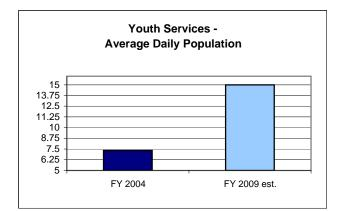
- a. Providing child welfare programs including child protective services, foster care and adoptions.
- b. Providing employment services, assistance with medical services, & daycare for families to help them become gainfully employed.
- c. Providing assistance to elderly members of the community through medicaid, adult protective services, adult daycare and congregate meals.
- d. Providing in-home aid workers and case managers to help elderly clients stay at home instead of relocating them to assisted living facilities, and providing trustee services for some adult clients as well as juvenile wards of the County.
- e. Providing low income energy assistance and crisis intervention services.
- f. Meeting space needs for detention facilities for the youth population of the County.
- g. Providing educational, counseling and other supervised services for youthful offenders while they are in detention.

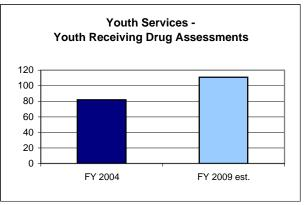










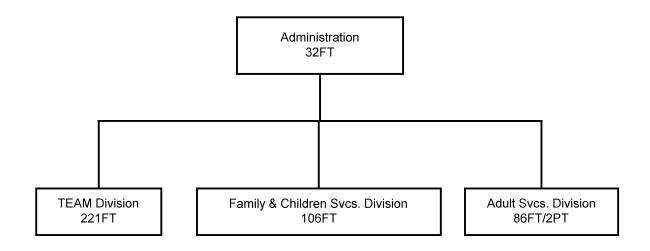


Forsyth County Personnel By Social Services Service Area

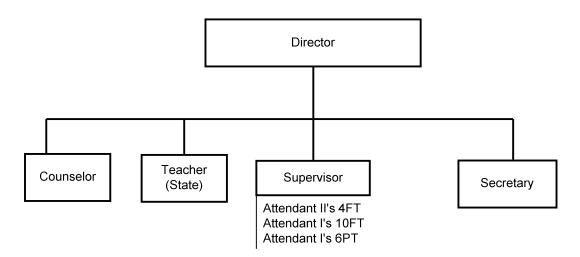
	FY 06-07 Prior Year Actual	FY 07 Curren Original			FY 08-09 Continuation R <u>ecommen</u> d	Adopted
<u>Department</u>						
Social Services Full Part	439 0	445 1	445 2	458 2		445 2
Youth Services Full Part	18 6	18 6	18 6	18 9		18 6
TOTAL SERVICE AREA - FT TOTAL SERVICE AREA - PT	457 6	463 7	463 8	476 11	470 8	463 8

Changes In Staffing Levels For Social Services Service Area

Social Services Department



Youth Services



MISSION STATEMENT

To ensure that all people of Forsyth County who meet the criteria of Federal, State and County programs receive quality assistance and services; to help them gain a more meaningful and independent life when possible; and to render these services efficiently.

BUDGET HIGHLIGHTS

Overall County dollars in DSS decreased \$4.37M or 14%. This decrease is primarily due to the 2nd year of the State's plan to assume the County's Medicaid costs. This results in County funds decreasing by nearly \$6.8M. The remaining \$2.4M increase is due to the following issues: State imposed changes to foster care will increase County funding \$.9M; State imposed changes to Adoptions increase by \$.4M; Various State imposed changes resulting in decreased State revenue of \$.4M; increase in Salary & Benefits of \$.5M; and increase of \$.2M for various factors including some State imposed requirements.

The FY 09 Adopted budget does not include funds for new positions.

The FY 09 Medicaid State estimate and County budget is approximately \$9.6M.

PERFORMANCE MEASURES	S					
		FY 2007		FY 2008		FY 2009
		<u>ACTUAL</u>		<u>ESTIMATE</u>		<u>ESTIMATE</u>
These measures relate to the Coun	ty goal: Create a	community that	is safe/healthy.			
Average # Public Asst. Cases		1,250		1,500		1,500
NC Report Card - Average Com	pliance	92.0%		100.0%		100.0%
% children in foster care						
returned to homes		30.2%		50.0%		60.0%
% abuse investigations initiated						
within 24 hours of complaint		95.4%		100.0%		100.0%
% of Adult Medicaid application						
completed w/n 45 (MAA) or 90				22 2 1		00 00/
(MAD) days (goal 95%)		N/A		96.0%		96.0%
Decrease employee departure		N1/A		0.00/		7 50/
rate (goal 7.5%)		N/A		8.3%		7.5%
PROGRAM SUMMARY	EV 00 07					
	FY 06-07	FY 07			FY 08-09	
	Prior Year	Current		Demuest	Continuation	Adamtad
	Actual	Original	Estimate	Request	Recommend	Adopted
TEAM	24,930,467	26,023,349	26,121,381	27,034,101	26,712,099	26,147,173
Family & Children Services	9,177,523	11,170,145	9,322,150	12,987,188	12,868,216	12,774,507
Adult Services	23,961,548	25,469,470	22,933,964	20,114,537	18,921,805	18,937,865
Total	<u>58,069,538</u>	<u>62,662,964</u>	<u>58,377,495</u>	<u>60,135,826</u>	<u>58,502,120</u>	<u>57,859,545</u>

TEAM - (Temporary Economic Assistance & Maintenance) - provides services for WorkFirst families to help them become gainfully employed. The benefit programs include medical, food, daycare & cash assistance.

Family & Children Services provides child welfare programs including CPS, foster care and adoptions.

Adult Services provides services for the elderly, homebound individuals, & other adult client emergency assistance.

Social Services

	FY 06-07 Prior Year Actual	FY 07 Curren Original		Request	FY 08-09 Continuation Recommend	Adopted
<u>EXPENDITURES</u>			Lotiniato			
Personal Services						
Salaries & Wages	14,963,742	16,091,640	15,533,819	16,899,240	16,718,841	16,619,454
Employee Benefits	4,231,352	4,834,667	4,483,006	5,296,519	5,241,745	5,210,291
Board Compensation	1,075	1,500	1,500	1,500	1,500	1,500
Total Personal Services	19,196,169	20,927,807	20,018,325	22,197,259	21,962,086	21,831,245
Operating Expenditures	4.40.000	400 500	400.005	040 500	470 500	470 500
Professional Fees	143,388 In	188,500 cludes medical te		210,500 help for Low In	170,500 come Energy Assi	170,500 stance & CPS.
Maintenance Service	5,824	6,100	6,100	6,100	6,100	6,100
Rent	2,750	4,890	4,200	2,900		2,390 or court cases.
Utility Services	0	4,200	0	4,578	3,500	3,500
Construction Services	4,308	0	710	0	0	0
Other Purchased Services	676,610	829,657	917,552 Insurance p	921,939 remiums micro	771,139 film, food stamp s	770,289 ervice charges
Training & Conference	67,004	54,200	70,684	64,950		52,700
General Supplies	327,722	149,930	228,709 PY4 i	219,339		139,125
Operating Supplies	50,378	21,825	27,355	20,875		20,300
Support & Assistance	37,393,848	40,209,284	36,770,042 Medicaid Spec	36,237,136	35,121,405 Foster Care, Wor	34,624,896 kEirst Projects
Other Operating Costs	201,537	266,571	187,095	239,450		238,500
Total Operating Exps.	38,873,369	41,735,157	38,349,112	37,927,767	Ins 36,540,034	surance claims. 36,028,300
Capital Outlay	0	0	10,058	10,800	0	0
Total Expenditures	<u>58,069,538</u>	<u>62,662,964</u>	<u>58,377,495</u>	<u>60,135,826</u>	<u>58,502,120</u>	<u>57,859,545</u>
Cost-Sharing Expenses	1,740,535	2,032,321	2,045,035	2,451,548	2,456,918	2 455 049
Cost-Sharing Expenses	1,740,535	2,032,321	2,045,035 0	2,451,548 0		2,456,918 0
REVENUES	<u>31,462,510</u>	<u>32,439,596</u>	<u>31,575,577</u>	<u>32,086,422</u>	<u>32,086,422</u>	<u>32,010,659</u>
Positions:FT/PT	439	445/1	445/2	458/2	452/2	445/2

MISSION STATEMENT

To provide secure short-term care to juveniles who are accused or adjudicated pending court action, or who are awaiting transfer to another facility.

BUDGET HIGHLIGHTS

Overall County dollars increase \$24,859 or 3% in the FY 09 Continuation Budget. Total expenditures increase \$34,859 which is slightly offset by a \$10,000 increase in revenues.

Significant increases includes \$28,048 for personnel expenses. Training and conference increases \$3,200 for the current year estimate and FY 09. These increases are due to changes in State policy designed to deflect more cost to the County. New employees must attend mandatory training but lodging expenses are no longer provided by the State.

PERFORMANCE MEASURES	3					
		FY 2007		FY 2008		FY 2009
		<u>ACTUAL</u>		ESTIMATE		<u>ESTIMATE</u>
These measures relate to the County goal: Create a community that is safe/healthy.						
# of youth receiving drug assess	ments	74		130		111
# of youth receiving individual co	ounseling	133		140		150
# of escape attempts vs. the # of	f					
successful escape attempts		May-00		6/0		5/0
Avg. daily population:						
in-county/out-of-county		12.7/.4		15.3/0.5		15/.5
# of youth detained-out-of-count	y fac.	50		50		50
PROGRAM SUMMARY						
	FY 06-07	FY 07	-08		FY 08-09	
	Prior Year	Current	Year		Continuation	
	Actual	Original	Estimate	Request	Recommend	Adopted
Youth Services	1,163,576	1,208,629	1,197,180	1,304,586	1,243,488	1,243,488

Youth Services provides attendants to organize and supervise daily activities and provides counseling services to juveniles detained; Winston-Salem/Forsyth County Schools provide a teacher for 6 hours daily; Hope Ridge provides substance abuse testing and education; Health Department provides STD education weekly.

Youth Services

	FY 06-07 Prior Year	FY 07-08 Current Year		Dominant		
	Actual	Original	Estimate	Request	Recommend	Adopted
EXPENDITURES						
Personal Services	770 020	904 020	915 700	967 /16	006 207	006 207
Salaries & Wages	770,838	804,029	815,792	867,416	826,387	826,387
Employee Benefits	213,113	234,931	219,397	254,070	240,621	240,621
Total Personal Services	983,951	1,038,960	1,035,189	1,121,486	1,067,008	1,067,008
Operating Expenditures						
Professional Fees	2,535	4,580	3,080	4,580	4,580	4,580
Maintenance Service	6,174	5,340	7,740	5,600	5,140	5,140
Utility Services	2,109	5,340	5,780	6,300	6,300	6,300
Other Purchased Services	76,405	92,286	99,066	98,265	98,245	98,245
					& out-of-county pla	
Training & Conference	5,070	6,300	9,500	12,580	9,500	9,500
General Supplies	16,563	5,900	6,050	8,650	6,850	6,850
Energy	18,145	22,250	19,500	23,150	acility furniture & ja 22,590	22,590
Operating Supplies	5,359	5,900	4,900	6,600	5,900	5,900
Other Operating Costs	6,765	21,773	6,375	17,375	17,375	17,375
	,	,				urance claims.
Total Operating Exps.	139,125	169,669	161,991	183,100	176,480	176,480
Capital Outlay	40,500	0	0	0	0	0
Total Expenditures	<u>1,163,576</u>	<u>1,208,629</u>	<u>1,197,180</u>	<u>1,304,586</u>	<u>1,243,488</u>	<u>1,243,488</u>
Cost-Sharing Expenses Contra-Expenses	71,321 0	63,729 0	80,297 0	91,309 0		91,309 0
	0	5	Ŭ	0	0	5
REVENUES	<u>432.007</u>	<u>425,000</u>	<u>420.700</u>	<u>436.000</u>	<u>435.000</u>	<u>435.000</u>
Positions:FT/PT	18/6	18/6	18/6	18/9	18/6	18/6